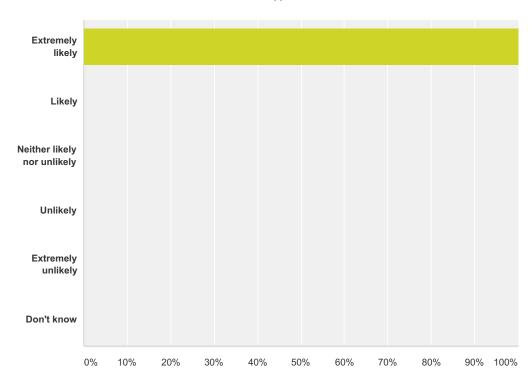
## Q1 How likely are you to recommend our GP practice to friends and family if they needed similar care or treatment?



Answer Choices	Responses	
Extremely likely	100.00%	3
Likely	0.00%	0
Neither likely nor unlikely	0.00%	0
Unlikely	0.00%	0
Extremely unlikely	0.00%	0
Don't know	0.00%	0
Total		3

#### Friends and Family Survey

### Q2 Please tell us why you answered as you did in question 1

#### Friends and Family Survey

## Q3 Please select this box if you DO NOT wish your comments to be made public

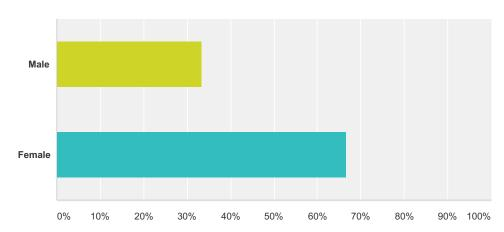
Answered: 0 Skipped: 3

! No matching responses.

Answer Choices	Responses	
Please tick if you DO NOT wish your comments to be made public	0.00%	0
Total		0

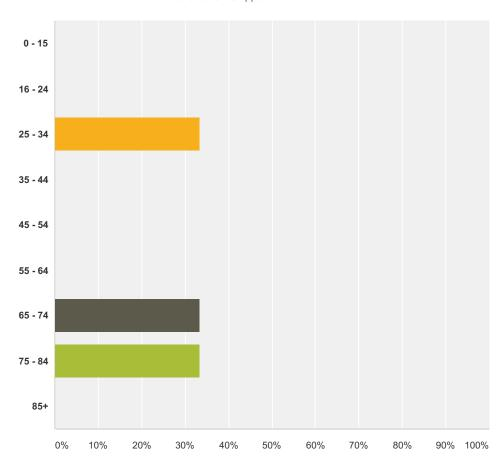
#### Q4 Are you male or female?

Answered: 3 Skipped: 0



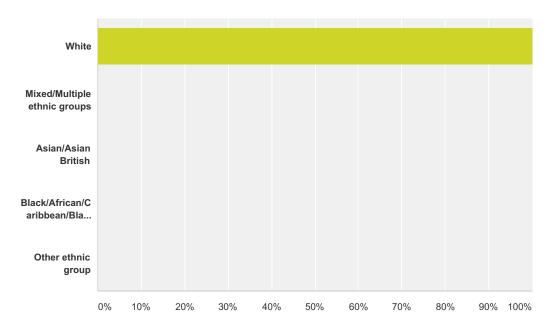
Answer Choices	Responses
Male	<b>33.33%</b> 1
Female	<b>66.67%</b> 2
Total	3

#### Q5 What age are you?



Answer Choices	Responses
0 - 15	0.00%
16 - 24	0.00%
25 - 34	33.33%
35 - 44	0.00%
45 - 54	0.00%
55 - 64	0.00%
65 - 74	33.33%
75 - 84	<b>33.33</b> % 1
85+	0.00%
Total	3

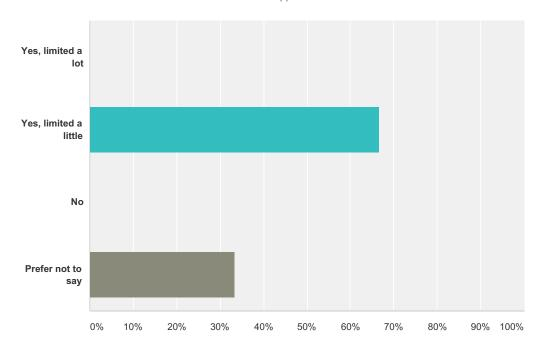
## Q6 What is your ethnicity? (Please select all that apply.)



Answer Choices	Responses	
White	100.00%	3
Mixed/Multiple ethnic groups	0.00%	0
Asian/Asian British	0.00%	0
Black/African/Caribbean/Black British	0.00%	0
Other ethnic group	0.00%	0
Total		3

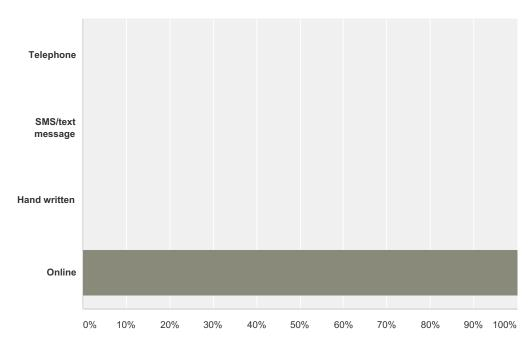
# Q7 Are your day-to-day activities limited because of a health problem or disability which has lasted, or is expected to last, at least 12 months? (include any issues/problems related to old age





Answer Choices	Responses
Yes, limited a lot	0.00%
Yes, limited a little	66.67%
No	0.00%
Prefer not to say	<b>33.33%</b> 1
Total	3

## Q8 Please let us know your method of completing this survey



Answer Choices	Responses	
Telephone	0.00%	0
SMS/text message	0.00%	0
Hand written	0.00%	0
Online	100.00%	3
Total		3