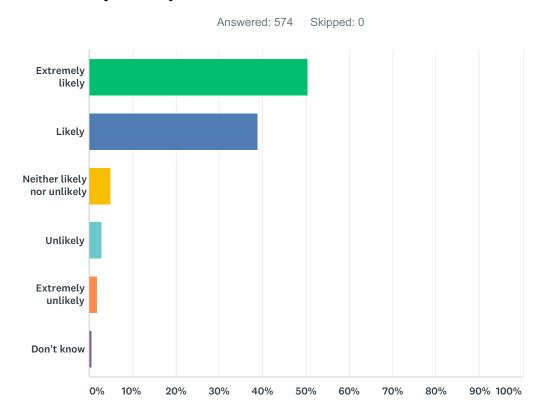
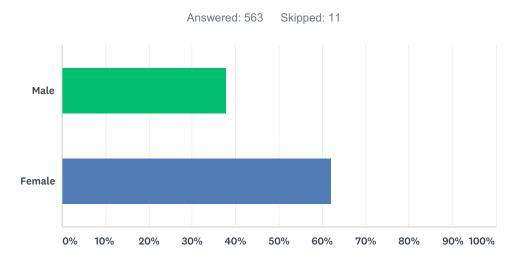
Q1 How likely are you to recommend our GP practice to friends and family if they needed similar care or treatment?



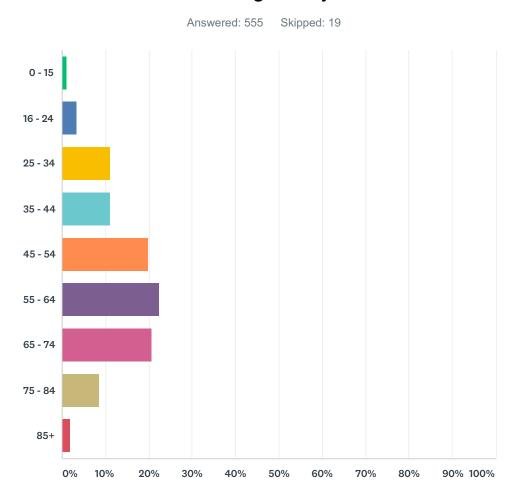
ANSWER CHOICES	RESPONSES	
Extremely likely	50.52%	290
Likely	38.85%	223
Neither likely nor unlikely	5.05%	29
Unlikely	2.96%	17
Extremely unlikely	1.92%	11
Don't know	0.70%	4
TOTAL		574

Q2 Are you male or female?



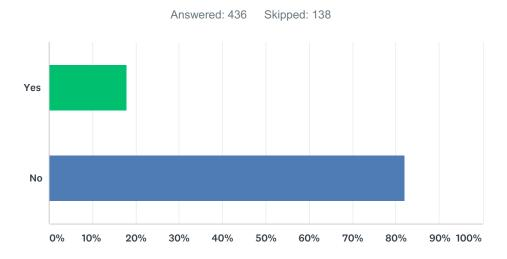
ANSWER CHOICES	RESPONSES	
Male	37.83%	213
Female	62.17%	350
TOTAL		563

Q3 What age are you?



ANSWER CHOICES	RESPONSES	
0 - 15	1.08%	6
16 - 24	3.24%	18
25 - 34	10.99%	61
35 - 44	11.17%	62
45 - 54	19.82%	110
55 - 64	22.34%	124
65 - 74	20.72%	115
75 - 84	8.65%	48
85+	1.98%	11
TOTAL		555

Q4 Do you consider yourself to have a disability?



ANSWER CHOICES	RESPONSES	
Yes	17.89%	78
No	82.11%	358
TOTAL		436

Q5 Which of the following best describes your ethnic background?



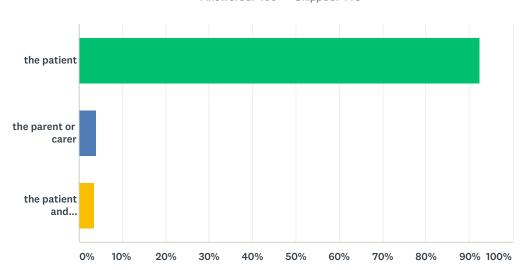
ANSWER CHOICES RESPONSES

Friends and Family Survey

British	98.29%	459
Irish	0.43%	2
Other white background	0.21%	1
Indian	0.21%	1
Pakistani	0.21%	1
Bangledeshi	0.00%	0
Chinese	0.00%	0
Other Asian background	0.00%	0
White and Black Caribbean	0.00%	0
White and Black African	0.00%	0
White and Asian	0.00%	0
Other Mixed Background	0.64%	3
Caribbean	0.00%	0
African	0.00%	0
Other Black Background	0.00%	0
Anything else	0.00%	0
I would rather not say	0.00%	0
TOTAL		467

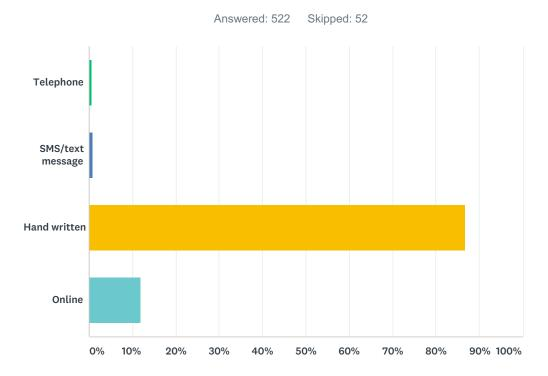
Q6 Are you?





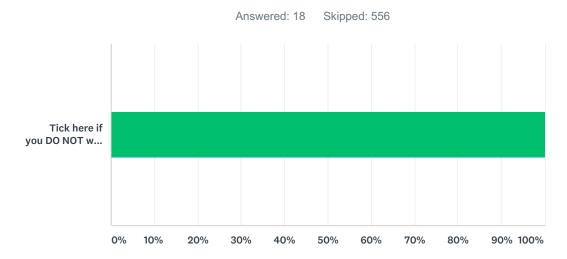
ANSWER CHOICES	RESPONSES	
the patient	92.54%	422
the parent or carer	3.95%	18
the patient and parent/carer	3.51%	16
TOTAL		456

Q7 Please let us know your method of completing this survey



ANSWER CHOICES	RESPONSES	
Telephone	0.57%	3
SMS/text message	0.77%	4
Hand written	86.78%	453
Online	11.88%	62
TOTAL		522

Q8 Thank you for completing the survey and providing us with feedback to improve our services. If you DO NOT wish your anonymous comments to be shared then please tick here



ANSWER CHOICES	RESPONSES	
Tick here if you DO NOT wish your comments to be shared	100.00%	18
TOTAL		18