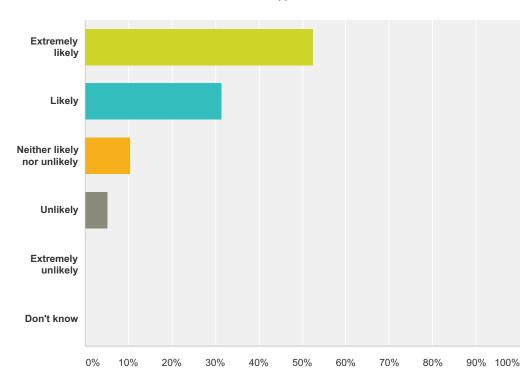
## Q1 How likely are you to recommend our GP practice to friends and family if they needed similar care or treatment?

Answered: 19 Skipped: 0



| Answer Choices              | Responses |    |
|-----------------------------|-----------|----|
| Extremely likely            | 52.63%    | 10 |
| Likely                      | 31.58%    | 6  |
| Neither likely nor unlikely | 10.53%    | 2  |
| Unlikely                    | 5.26%     | 1  |
| Extremely unlikely          | 0.00%     | 0  |
| Don't know                  | 0.00%     | 0  |
| Total                       |           | 19 |

## Q2 Please tell us why you answered as you did in question 1

Answered: 14 Skipped: 5

## Q3 Please select this box if you DO NOT wish your comments to be made public

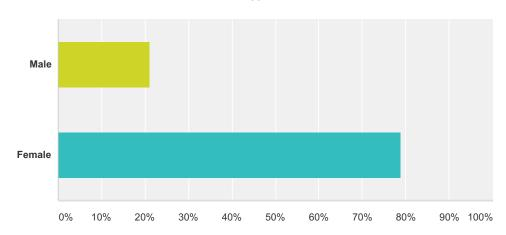
Answered: 0 Skipped: 19

! No matching responses.

| Answer Choices   | Responses |   |
|--|-----------|---|
| Please tick if you DO NOT wish your comments to be made public | 0.00%     | 0 |
| Total  |           | 0 |

#### Q4 Are you male or female?

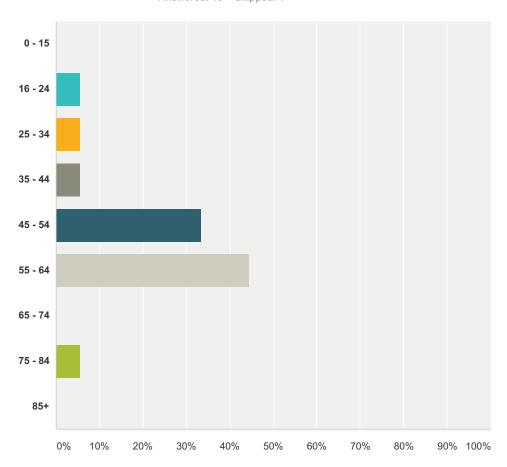
Answered: 19 Skipped: 0



| Answer Choices | Responses        |
|----------------|------------------|
| Male           | <b>21.05</b> % 4 |
| Female         | <b>78.95%</b> 15 |
| Total          | 19               |

#### Q5 What age are you?

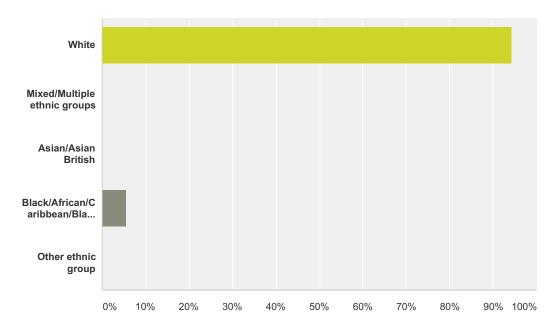
Answered: 18 Skipped: 1



| Answer Choices | Responses |    |
|----------------|-----------|----|
| 0 - 15         | 0.00%     | 0  |
| 16 - 24        | 5.56%     | 1  |
| 25 - 34        | 5.56%     | 1  |
| 35 - 44        | 5.56%     | 1  |
| 45 - 54        | 33.33%    | 6  |
| 55 - 64        | 44.44%    | 8  |
| 65 - 74        | 0.00%     | 0  |
| 75 - 84        | 5.56%     | 1  |
| 85+            | 0.00%     | 0  |
| Total          |           | 18 |

## Q6 What is your ethnicity? (Please select all that apply.)

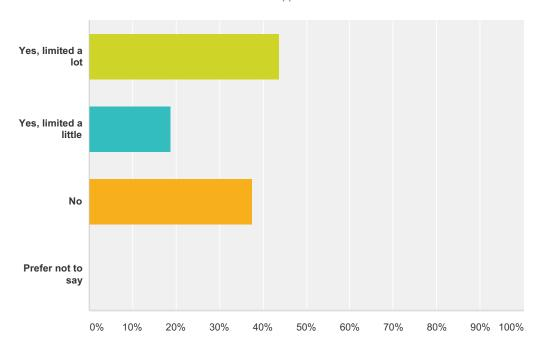
Answered: 18 Skipped: 1



| Answer Choices                        | Responses |    |
|---------------------------------------|-----------|----|
| White                                 | 94.44%    | 17 |
| Mixed/Multiple ethnic groups          | 0.00%     | 0  |
| Asian/Asian British                   | 0.00%     | 0  |
| Black/African/Caribbean/Black British | 5.56%     | 1  |
| Other ethnic group                    | 0.00%     | 0  |
| Total                                 |           | 18 |

# Q7 Are your day-to-day activities limited because of a health problem or disability which has lasted, or is expected to last, at least 12 months? (include any issues/problems related to old age

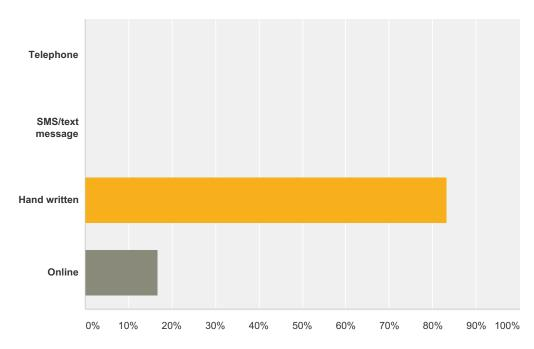




| Answer Choices        | Responses       |
|-----------------------|-----------------|
| Yes, limited a lot    | <b>43.75%</b> 7 |
| Yes, limited a little | <b>18.75%</b> 3 |
| No                    | <b>37.50%</b> 6 |
| Prefer not to say     | 0.00%           |
| Total                 | 16              |

### Q8 Please let us know your method of completing this survey

Answered: 18 Skipped: 1



| Answer Choices   | Responses |    |
|------------------|-----------|----|
| Telephone        | 0.00%     | 0  |
| SMS/text message | 0.00%     | 0  |
| Hand written     | 83.33%    | 15 |
| Online           | 16.67%    | 3  |
| Total            |           | 18 |