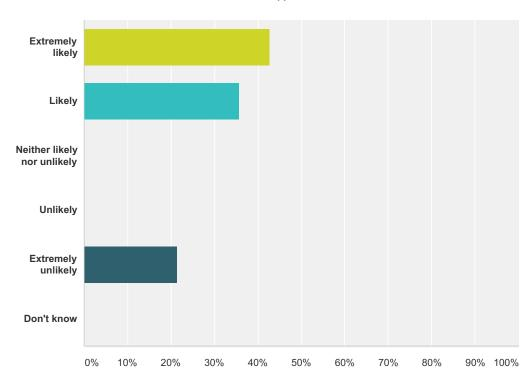
Q1 How likely are you to recommend our GP practice to friends and family if they needed similar care or treatment?

Answered: 14 Skipped: 0



Answer Choices	Responses
Extremely likely	42.86% 6
Likely	35.71% 5
Neither likely nor unlikely	0.00%
Unlikely	0.00%
Extremely unlikely	21.43% 3
Don't know	0.00%
Total	14

Q2 Please tell us why you answered as you did in question 1

Answered: 13 Skipped: 1

Q3 Please select this box if you DO NOT wish your comments to be made public

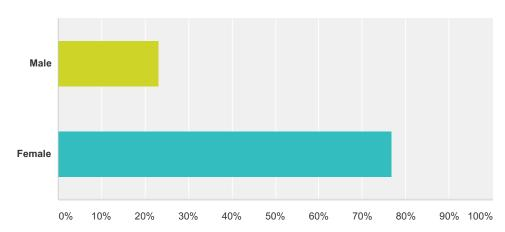
Answered: 0 Skipped: 14

! No matching responses.

Answer Choices	Responses	
Please tick if you DO NOT wish your comments to be made public	0.00%	0
Total		0

Q4 Are you male or female?

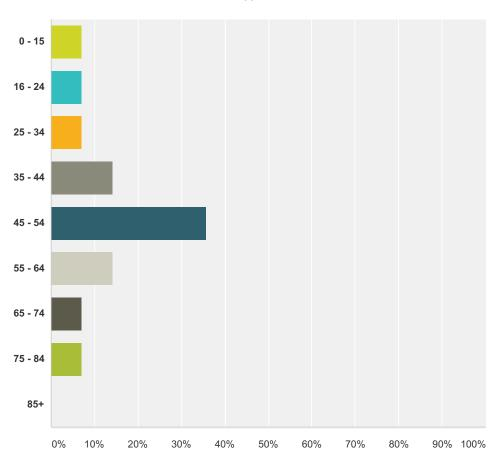
Answered: 13 Skipped: 1



Answer Choices	Responses
Male	23.08% 3
Female	76.92% 10
Total	13

Q5 What age are you?

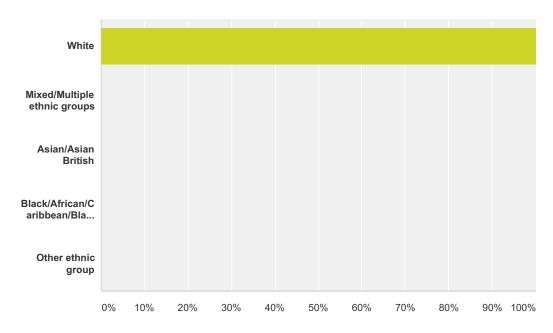
Answered: 14 Skipped: 0



Answer Choices	Responses	
0 - 15	7.14%	1
16 - 24	7.14%	1
25 - 34	7.14%	1
35 - 44	14.29%	2
45 - 54	35.71%	5
55 - 64	14.29%	2
65 - 74	7.14%	1
75 - 84	7.14%	1
85+	0.00%	0
Total		14

Q6 What is your ethnicity? (Please select all that apply.)

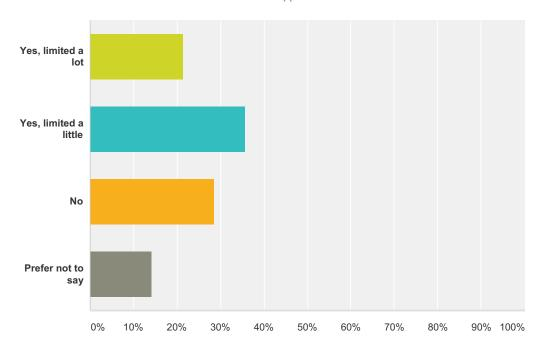
Answered: 14 Skipped: 0



Answer Choices	Responses	
White	100.00%	14
Mixed/Multiple ethnic groups	0.00%	0
Asian/Asian British	0.00%	0
Black/African/Caribbean/Black British	0.00%	0
Other ethnic group	0.00%	0
Total		14

Q7 Are your day-to-day activities limited because of a health problem or disability which has lasted, or is expected to last, at least 12 months? (include any issues/problems related to old age

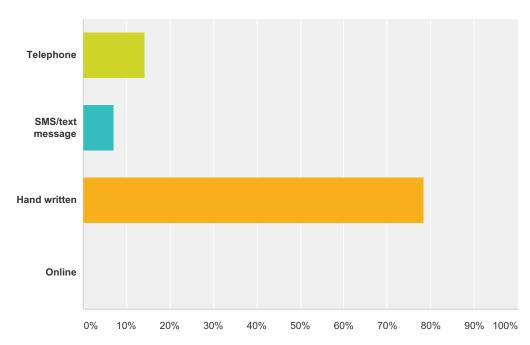
Answered: 14 Skipped: 0



Answer Choices	Responses
Yes, limited a lot	21.43% 3
Yes, limited a little	35.71% 5
No	28.57% 4
Prefer not to say	14.29% 2
Total	14

Q8 Please let us know your method of completing this survey

Answered: 14 Skipped: 0



Answer Choices	Responses	
Telephone	14.29%	2
SMS/text message	7.14%	1
Hand written	78.57%	11
Online	0.00%	0
Total		14